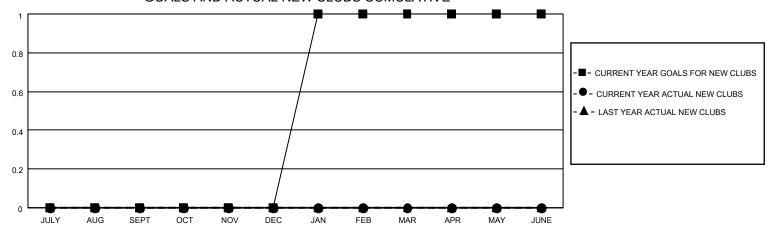
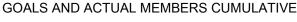
MONTHLY MEMBERSHIP PROGRESS REPORT

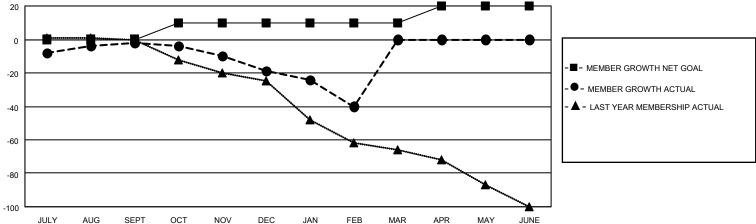
LOCATION IOWA District 9 SE Results as of: 2/28/2022

Clubs RESULTS FOR 2021-2022				Members RESULTS FOR 2021-2022			
JULY/AUG/SEPT	0	0	0	JULY/AUG/SEPT	0	22	20
OCT/NOV/DEC	0	0	1	OCT/NOV/DEC	10	12	29
JAN/FEB/MAR	1	0	0	JAN/FEB/MAR	0	9	30
APR/MAY/JUNE	0	0	0	APR/MAY/JUNE	10	0	0

GOALS AND ACTUAL NEW CLUBS CUMULATIVE







DROPPED CLUBS: 1		18 CLUBS OF 46 ADDED 1 OR MORE NEW MEMBERS	GENDER DISTRIBUTION		
		MORE NEW MEMBERS	MALE 600 (67.42%)		
			FEMALE	290 (32.58%)	
DROPPED MEMBERS			NON BINARY	0 (0.00%)	
			PREFER NOT TO ANSWER	0 (0.00%)	
DECEASED	13				
CLUB CANCELLED	8	CLICK HERE FOR CUMULATIVE	TOTAL FAMILY UNIT MEMBERS 188		
OTHER	58	MEMBERSHIP DATA			
TOTAL	79		FAMILY MEMBERS PAYING HALF DUES 95		